Indications







Product Line-up

Ambo	er° Mill	Dimensions (mm)	pcs / Pack			
	C12	10 x 12 x 15	5 blocks			
8.8.	C14	12 x 14 x 18	JUIUCKS			
	C32	14 x 14 x 32	3 blocks			
	C40	15 x 15 x 38	3 DIUCKS			
	P9806	Ø98 x 6T				
\$00	P9808	Ø98 x 8T				
	P9810	Ø98 x 10T	1 disk			
000000	P9812	Ø98 x 12T				
0000	P9814	Ø98 x 14T				

HASS Corporation

77-14, Gwahakdanji-ro, Gangneung-si, Gangwon-do, KOREA 25452 Tel: +82-70-7712-1300 / Fax: +82-33-644-1231 Customer Support : +82-2-2083-1367 E-mail : hasscorp@hassbio.com Website : www.hassbio.com

Printed in KOREA © HASS Corporation. All rights reserved.

This material is designed for usage in dentistry. Follow instructions HASS is not liable for any loss caused by failure to comply with regulation or scope of indication. Users are responsible for testing products to verify the compatibility for any usage which are not written in the instructions. The explanations and data contained within do not carry any guarantees and/or obligations. All enclosed recommendations and restrictions apply when used with products from other manufacturers.



New Frontier of Lithium Disilicate-Based CAD/CAM Blocks & Disks Amber® Mill





Human-Aid System Supplier

Innovation That Works for You

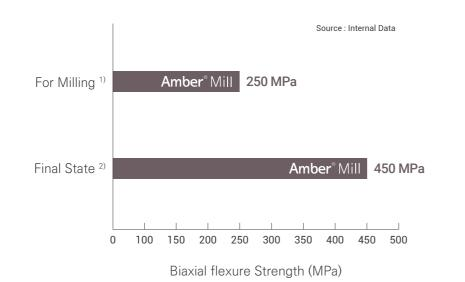
Machinable lithium disilicate block for CAD/CAM system

Amber[®] Mill is the machinable dental glass-ceramic blocks made of lithium disilicate. Its reinforced mechanical properties and aesthetic values with qualified machinability are greatly advantageous for patients and clinics.



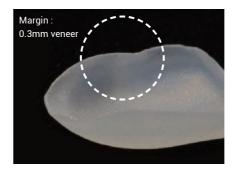
Strength for Aesthetic Longevity

Denser and more crosslinked crystal structure of Amber[®] Mill results in superior physical properties. Biaxial flexure strength of Amber[®] Mill is 450MPa after it is fully crystallized.



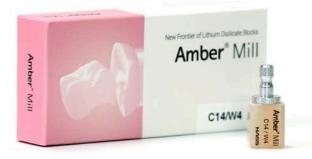
High Edge Stability

Outstanding machinability of Amber[®] Mill is evidently affirmative when checking the edges of the milled restorations. Highly stable edges with less chipping occurrence prove that Amber[®] Mill is optimized machinable lithium disilicate block for CAD/CAM system.



Multi-chromatic Gradation Effect

Restorations with Amber[®] Mill make vivid, definite and substantial visual difference in their outcome. Resulting from the excellent opalescence and fluorescence of Amber[®] Mill, the restorations even without staining displays natural color continuum from cervical to incisal/occlusal.





Amber[®] Mill



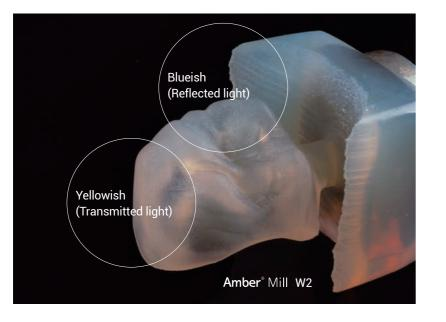
Representation of Natural Beauty

Natural Opalescence & Fluorescence

All natural teeth covered by the enamel present opalescence-they seem more blueish when viewed under reflected light and more yellowish when viewed in transmitted light. Amber® Mill demonstrates the opalescent feature of natural teeth. In addition, Amber® Mill shows fluorescence to that of natural teeth.

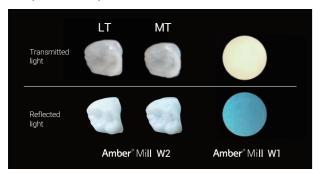


As all physical properties and aesthetic values are combined in a well-balanced way, final restoration work using Amber® Mill shows off its high level of stability and naturalness when it is actually applied in mouth.





Comparison of Opalescence



Excellent Fluorescence





#25 crown - stain & glaze over Amber® Mill LT A3 Courtesy of CDT. Won Pil Jang and Dr. Hee-Kyong Lee, Seoul, Korea

Freedom of Translucency

It is possible to differentiate translucency with a single block of Amber® Mill. Just decide what shade you will use, then choose the translucency heat-treatment temperature according to your targeted translucency. This will enhance the efficiency in work process and inventory management for CAD/CAM milling blocks.

DEKEMA Austromat 624i¹⁾

Standard Mode	HT				MT			LT(31:10)				MO		
Dry			:			-:				-:			-:	
Close			02:00			02:00				02:00			02:00	
Preheat	450°C		01:00	450°C		01:00	4	450°C		01:00	450°C		01:00	
Temperature 1	830°C	60°C /min	15:00	840°C	60°C /min	15:00	8	355°C	60°C /min	15:00	875°C	60°C /min	15:00	
Temperature 2	690°C	60°C /min	;	690°C	60°C /min	-:	6	590°C	60°C /min	;	690°C	60°C /min	-:	
Temperature 3	°C	°C/ min	-÷	°C	°C/ min	-:	-	_°C	°C/ min	-:	°C	°C/ min	-:	
VAC(off/level/hold)	830°C	100%	15:00	840°C	100%	15:00	8	355°C	100%	15:00	875°C	100%	15:00	
		1	I		1	L	_					1		

Rapid Mode	HT(16:25)			Ν	MT(16:23)			LT(16:22)				MO(16:37)		
Dry			-:			:				-:				-:
Close			01:00			01:00				01:00				01:00
Preheat	450°C		01:00	450°C		01:00		450°C		01:00		450°C		01:00
Temperature 1	790°C	100°C /min	-:	800°C	100°C /min	:		800°C	100°C /min	;		800°C	100°C /min	-:
Temperature 2	830°C	15°C /min	05:00	840°C	20°C /min	05:00		855°C	20°C /min	04:00		870°C	25°C /min	04:00
Temperature 3	680°C	70°C/ min	-:	680°C	70°C/ min	:		680°C	70°C/ min	;		680°C	70°C/ min	-:
VAC(off/level/hold)	830°C	80%	05:00	840°C	80%	05:00		855°C	80%	04:00		870°C	80%	04:00

* The firing chamber must not be opened during long term cooling.

1) Austromat 624i is a registered trademark of DEKEMA.

IVOCLAR VIVADENT PROGRAMAT²⁾

Standard Mode

B °C	S min.	t.∕ ℃/min.	°(r C	H min.	c	/ VAC. 2 C	L °C	tL*
			HT	815	15.00	HT	550/815		
400	3.00	60	MT	825		MT	550/825	- 690	0
400 3.00	3.00	5.00 00	LT	840	15.00	LT	550/840		0
			MO	860		MO	550/860		

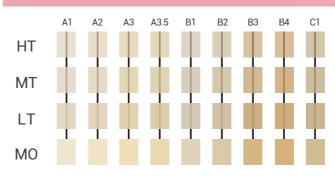
Rapid Mode

B °C	S min.	t₁.∕ ℃/min.	t₁ ℃	H min.	t₂ ∕ ℃ / min.		2 C	H min.		VAC. 1/ ۷۸ °C	L °C	tL*	
						HT	815		HT		780/815		
400	400 1.00 90 78	700	0:00	30	MT	830	3.00	MT	690/780	780/830	690	40	
400		90 780			LT	845	3.00	LT		780/845		40	
						MO	865		MO]	780/865		

* The firing chamber must not be opened during long term cooling.

2) PROGRAMAT is a registered trademark of IVOCLAR VIVADENT.

Available Shades



Product Q&A

• What is the translucency heat-treatment for?

- In Amber[®] Mill, fine crystalline is embedded in glass matrix. When translucency heat-treatment is applied to Amber® Mill restorations, crystal size and density get increased and consequently mechanical properties get reinforced and translucency level gets altered.
- What should be mainly considered for the translucency heattreatment?
- A Combination of two factors-temperature and holding time-for translucency heattreatment of Amber® Mill differentiates the resulted translucency. Based on the recommended translucency heat-treatment schedule, each user is advised to verify his or her own optimized conditions for the furnace to use. Once the optimized version is identified, you will be able to create a wide range of translucency with just one Amber[®] Mill block and choose the exact translucency level as targeted.

• Any possibility of translucency alteration after multi-baking of veneering powder?

[A] In addition to temperature, holding time of heat-treatment is the determinant of translucency for Amber[®] Mill. Even if baking temperature is higher than translucency temperature, the result may retain the same translucency as far as the holding time is short. As usual, baking time for veneering powder is about a minute long so the baking has no significant influence on the translucency of Amber® Mill framework.

• Is it possible to change the translucency by re-firing?

A For highly translucent restorations, it is achievable to lower their translucency by re-firing them. For example, you may apply 5 °C higher heating than normal low translucency (LT) temperature to high translucency (HT) crowns and keep the same holding time of 15 minutes so that the final crowns can be low translucent (LT).

• What powders are compatible with Amber[®] Mill?

Amber[®] Mill is compatible with a wide variety of veneering powders. As to the powders for lithium disilicate, those powders with CTE (coefficient of thermal expansion) less than or equal to 10.0×10^{-6} / °C are compatible. Zirconia powders with baking temperature under 850 °C are also compatible with Amber® Mill.

C2 C3 C4 D2 D3 D4 W1 W2 W3

Factors for the translucency heat-treatment



Stable translucency after baking of veneering



Re-firing of Amber[®] Mill blocks (HT \rightarrow LT)



CTE ≦ 10.0 × 10⁻⁶/°C